


8 REASONS

THE JOHN DEERE JD18 ENGINE IS GETTING EVERYONE'S ATTENTION





Up to 676 kW (907 hp)

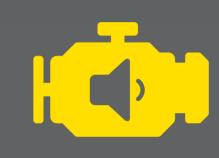
AFTERTREATMENT

Series turbochargers improve performance and response

TURBO BOOST




WE'VE GOT YOUR
BACK



Rear gear train reduces crank stress and engine noise

AN ENGINE THAT THAT SHOWN THE SHOWN THAT SHOWN THAT SHOWN THAT SHOWN THAT SHOWN THAT SHOWN THE SHOWN THAT SHOWN THAT SHOWN THAT SHOWN THAT SHOWN THAT SHOWN THE SHOWN THAT SHOWN THE SHOWN THAT SHOWN THE SHOWN THAT SHOWN T



Model-based controls improve transient response

WIRED FOR SIMPLICITY

Integrated wiring harness

uces

EASY TO SERVICE

Eliminate valve lash adjustments



HEAVY-DUTY WORKLOADS



Built for 20,000 hours of operation

